

Vishay Foil Resistors

High Precision Bulk Metal[®] Foil Molded Surface Mount Resistor with TCR down to <u>± 2 ppm/°C</u>, Flexible Terminations, and Load Life Stability of <u>± 0.005 %</u> (50 ppm)





Any value at any tolerance available within resistance range

INTRODUCTION

The SMRxD is a precision molded surface mountable resistor offering all the elements of precision; including low TCR, tight tolerance, long term stability, low noise, low thermal EMF, and non-measurable voltage coefficient. It utilizes the Bulk Metal[®] Foil technology for the resistive element with its inherent low and predictable TCR and long term stability. This surface mountable product affords similar performance to the time tested S series molded through-hole product.

The flexible terminations of this product also reduce stress transference from the PCB to the resistor.

Voltage division with tight tracking < 3 ppm/°C can be achieved with 2 **randomly** selected units even with a large ratio between the two values.

Our Application Engineering Department is available to advise and make recommendations. For non-standard technical requirements and special applications, please contact us.

| TABLE 1 - THE SMR*D SERIES IS LISTED IN THE FOLLOWING DSCC SPECIFICATIONS | | | | | | |
|---|-------|---------------|--|--|--|--|
| MODEL | DSCC | MIL SPEC | | | | |
| SMR1D | 06020 | MIL-PRF-55182 | | | | |
| SMR3D | 06021 | MIL-PRF-55182 | | | | |

| TABLE 2 - TOLERANCE AND TCR VERSUS RESISTANCE VALUE (- 55 °C to + 125 °C, + 25 °C Ref.) | | | | | | |
|---|-------------------------------------|--|--|--|--|--|
| VALUE | STANDARD TOLERANCE ¹⁾ | TYPICAL TCR AND MAX. SPREAD ¹⁾ (ppm/°C) | | | | |
| 50 Ω to 80 kΩ | ± 0.01 % | ±2±3 | | | | |
| 20 Ω to < 50 Ω | ± 0.02 % | ± 2 ± 4 | | | | |
| 10 Ω to < 20 Ω | ± 0.05 % | ±2±6 | | | | |
| 5 Ω to < 10 Ω | ± 0.1 % | ±2±8 | | | | |

Note

* Pb containing terminations are not RoHS compliant, exemptions may apply

FEATURES

- Temperature coefficient of resistance (TCR):
 ± 2 ppm°C typical (- 55 °C to + 125 °C,
 + 25 °C ref.)
- Pb-free Available

Tolerance: to ± 0.01 %

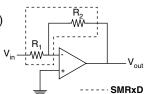
Flexible terminations ensure minimal stress transference from the PCB due to a difference in thermal coefficient of expansions (TCE)

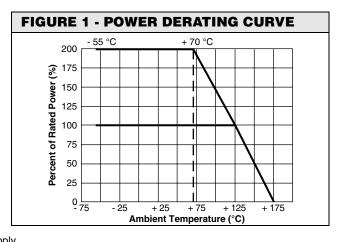
• Electrostatic discharge (ESD) above 25 000 V

- Load life stability: ± 0.005 % (70 °C, 2000 h at rated power)
- Resistance range: 5 Ω to 80 $k\Omega$ (for higher and lower values, please contact us)
- Power rating: to 600 mW at 70 °C
- Non inductive, non capacitive design
- Current noise: 40 dB
- Voltage coefficient: < 0.1 ppm/V
- Non inductive: < 0.08 μH
- Non hot spot design
- Terminal finishes available: lead (Pb)-free tin/lead alloy
- Matched sets with TCR tracking are available upon request
- Any value available within resistance range (e.g. 1K234)
- Prototype samples available from 48 h. For more information, please contact <u>foil@vishay.com</u>
- For better performances please review SMRxDZ datasheet

APPLICATIONS

- Military, airborne and space
- Precision amplifiers
- High precision instrumentation
- Medical
- Automatic test equipment (ATE)
- Industrial
- Audio (high end stereo equipment)
- EB application
- Pulse application
- Measurement instrumentation





Document Number: 63102

^{1.} Tighter performances are available

SMR1D/SMR3D



Vishay Foil Resistors High Precision Bulk Metal® Foil Molded Surface Mount Resistor with TCR down to $\pm 2 \frac{\text{ppm}}{\text{C}}$, Flexible Terminations, and Load Life Stability of ± 0.005 % (50 ppm)

| TABLE 3 - PERFORMANCE SPECIFICATIONS | | | | | | | | | |
|--------------------------------------|---|--|--|---|--|--|--|--|--|
| TEST | CONDITIONS | | | | MAXIMUM LIMIT ¹⁾ | | | | |
| | SMI | SMR1D SMR3D | | SMR1D | SMR3D | | | | |
| Resistance Range | | | | | 5 Ω to 33 kΩ | 5 Ω to 80 kΩ | | | |
| Rated Power | | 10 k Ω to 33 k Ω 0.160 W at 70 °C 0.08 W at 125 °C | $5~\Omega$ to 30 k Ω 0.6 W at 70 °C 0.3 W at 125 °C | 30 kΩ to 80 kΩ 0.4 W at 70 °C 0.2 W at 125 °C | see figure 1 | | | | |
| Maximum Working Voltage | | | | | 73 V | 180 V | | | |
| Maximum Operating Temperature | + 175 °C (see figure 1) | | | | | | | | |
| Working Temperature Range | - 55 °C to + 125 °C (MIL range) | | | | | | | | |
| Thermal Shock | - 65 °C to + 150 °C; 30 min; 5 cycles | | | ± 0.01 % (100 ppm) | | | | | |
| Short Time Overload | 6.25 x rated power; 5 s | | | ± 0.01 % (100 ppm) | | | | | |
| Low Temperature Storage | 24 h at - 65 °C | | | ± 0.01 % (100 ppm) | | | | | |
| Low Temperature Operation | 45 min, rated power at - 65 °C | | | | ± 0.01 % (100 ppm) | | | | |
| Dielectric Withstanding Voltage | atmospheric pressure; AC 200 V; 1 min | | | | ± 0.01 % (100 ppm) | | | | |
| Insulation Resistance (M Ω) | DC 100 V; 1 min | | | over 10 000 | | | | | |
| Resistance to Soldering Heat (%) | 260 °C; 10 s | | | ± 0.02 %, ± 0.01 % typical | | | | | |
| Moisture Resistance | + 65 °C to - 10 °C; 90 % to 98 % RH; rated power; 240 h | | | ± 0.02 % (200 ppm) | | | | | |
| Shock | 100 G; sawtooth | | | ± 0.01 % (100 ppm) | | | | | |
| Vibration, High Frequency | 10 ~ 2000 ~ 10 Hz; 20 G; Y, Z each 4 h | | | ± 0.01 % (100 ppm) | | | | | |
| Load Life Stability (2000 h) | 0.04 W a 0.25 W a 0.125 W a | t + 70 °C | 0.6 W a | ut + 70 °C ut + 70 °C ut + 125 °C | Typical 0.005 % 0.02 % 0.02 % | Typical 0.005 % 0.015 % 0.015 % | | | |
| High Temperature Exposure | 175 °C; no load 2000 h | | | ± 0.05 % (500 ppm) | | | | | |
| Weight | | | | | 0.1143 g | 0.244 g | | | |
| Packaging | bulk (loose) or tape and reel, per EIA-481-1 | | | | | | | | |

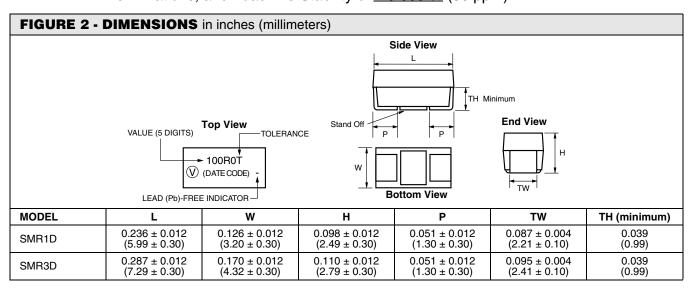
Note

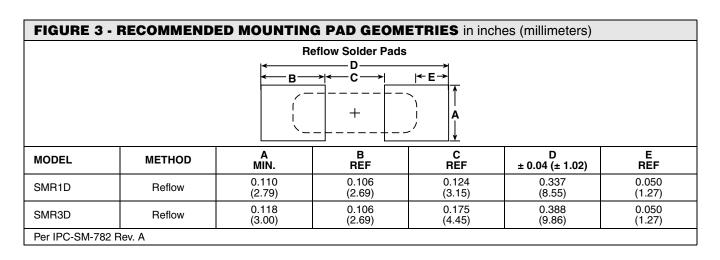
1. As shown + 0.01 Ω to allow for measurement error at low values

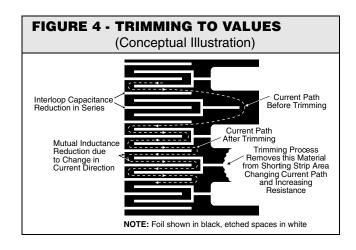
Document Number: 63102 Revision: 14-Nov-07

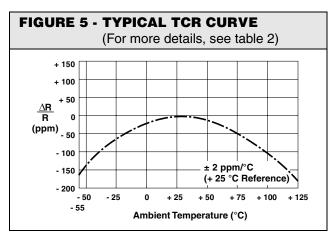


High Precision Bulk Metal[®] Foil Molded Surface Mount Vishay Foil Resistors Resistor with TCR down to <u>± 2 ppm/°C</u>, Flexible Terminations, and Load Life Stability of ± 0.005 % (50 ppm)









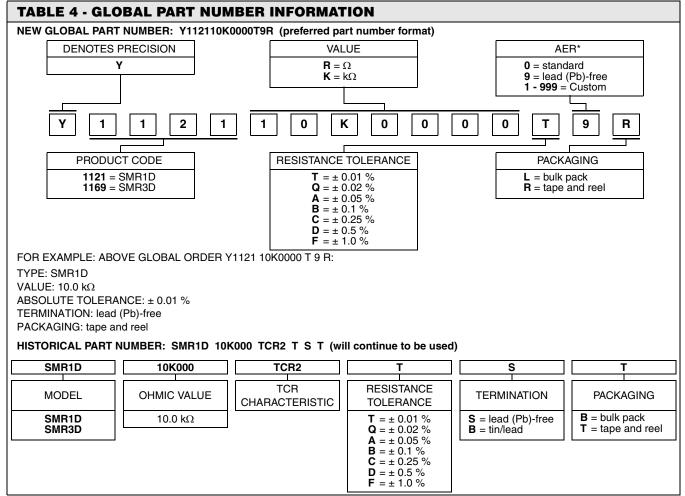
Note: The TCR values for $< 80~\Omega$ are influenced by the termination composition and the result in deviation from this curve

Document Number: 63102 Revision: 14-Nov-07

SMR1D/SMR3D



Vishay Foil Resistors High Precision Bulk Metal[®] Foil Molded Surface Mount Resistor with TCR down to $\pm 2 \text{ ppm/}^{\circ}\text{C}$, Flexible Terminations, and Load Life Stability of $\pm 0.005 \%$ (50 ppm)



Note

Document Number: 63102 Revision: 14-Nov-07

^{*} For non-standard requests, please contact application engineering.

Legal Disclaimer Notice



Vishay

Notice

Specifications of the products displayed herein are subject to change without notice. Vishay Intertechnology, Inc., or anyone on its behalf, assumes no responsibility or liability for any errors or inaccuracies.

Information contained herein is intended to provide a product description only. No license, express or implied, by estoppel or otherwise, to any intellectual property rights is granted by this document. Except as provided in Vishay's terms and conditions of sale for such products, Vishay assumes no liability whatsoever, and disclaims any express or implied warranty, relating to sale and/or use of Vishay products including liability or warranties relating to fitness for a particular purpose, merchantability, or infringement of any patent, copyright, or other intellectual property right.

The products shown herein are not designed for use in medical, life-saving, or life-sustaining applications. Customers using or selling these products for use in such applications do so at their own risk and agree to fully indemnify Vishay for any damages resulting from such improper use or sale.

www.vishay.com Revision: 08-Apr-05