ULTRA LOW CAPACITANCE MULTI-LINE STEERING DIODE ARRAY



DESCRIPTION

The PMAD1108 is a low distortion steering diode. This device is intended for use in high frequency analog or digital data I/O ports for protection against Electrostatic Discharge (ESD) and Electrical Fast Transients (EFT). The PMAD1108 is connected between rail-to-rail voltage bus or rail-to-ground for clamping and diverting overvoltage transients for the protection of sensitive network interface circuits.

This device provides low capacitance, which insures signal integrity up to 900MHz, while complete isolation between adjacent diodes keeps cross-talk to a minimum. The PMAD1108 is available in a 16 pin DIP and meets the IEC 61000-4-2, IEC 61000-4-4 and IEC 61000-4-5 requirements.

FEATURES

- Compatible with IEC 61000-4-2 (ESD): Air 15kV, Contact 8kV
- Compatible with IEC 61000-4-4 (EFT): 40A 5/50ns
- Compatible with IEC 61000-4-5 (Surge): 24A, 8/20μs Level 2(Line-Gnd) & Level 3(Line-Line)
- 500 Milliwatt Continuous Power Dissipation
- ESD Protection > 25 kilovolts
- Protects up to 8 I/O Lines
- Working Voltage > 50 Volts
- Low Leakage Current < 0.1μA
- Ultra Low Capacitance: 5pF per Diode
- RoHS Compliant
- REACH Compliant

MECHANICAL CHARACTERISTICS

- Molded 16 Pin Dual-In-Line (DIP) Package
- Approximate Weight: 1.2 grams
- Lead-Free Pure-Tin Plating (Annealed)
- Solder Reflow Temperature:

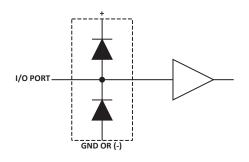
Pure-Tin - Sn, 100: 260-270°C

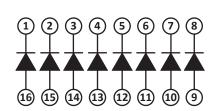
• Flammability Rating UL 94V-0

APPLICATIONS

- High Frequency Data Lines
- RS-232 & RS-422 Interface Networks
- Ethernet 10/100 Base T
- Computer I/O Ports

CIRCUIT DIAGRAM & PIN CONFIGURATION

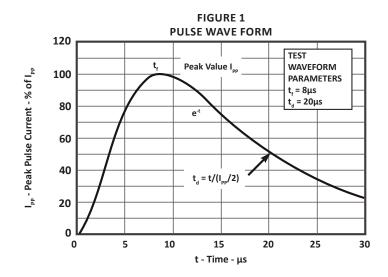




TYPICAL DEVICE CHARACTERISTICS

MAXIMUM RATINGS @ 25°C Unless Otherwise Specified				
PARAMETER	SYMBOL	VALUE	UNITS	
Continuous Power Dissipation	P _{PK}	500	Milliwatts	
Continuous Forward Current (Single Diode)	I _P	400	mA	
Repetitive Peak Forward Current @ tp = 5μs, F = 50kHz	I _{FRM}	700	mA	
Operating Temperature	T _A	-55 to 150	°C	
Storage Temperature	T _{stg}	-55 to 150	°C	

ELECTRICAL CHARACTERISTICS PER LINE @ 25°C Unless Otherwise Specified					
PART NUMBER	REPETITIVE PEAK REVERSE VOLTAGE @ 10µA V RRM VOLTS	MAXIMUM FORWARD PEAK PULSE CURRENT @ 8/20µs I _{FM} AMPS	MAXIMUM FORWARD VOLTAGE @ 100mA V _F VOLTS	MAXIMUM REVERSE LEAKAGE CURRENT V _{RRM} @ 40V I _R μΑ	MAXIMUM CAPACITANCE (Per Diode) @4V, 1MHz C, pF
PMAD1108	50	40	1.2	0.1	5



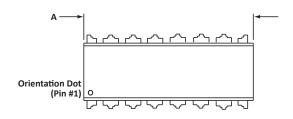


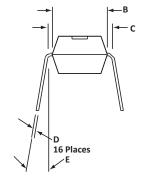
16 PIN DIP PACKAGE INFORMATION

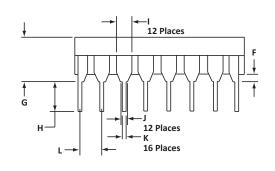
OUTLINE DIMENSIONS					
DIM	MILLIMETERS		INCHES		
	MIN	MAX	MIN	MAX	
Α	18.80	19.55	0.740	0.770	
В	6.35	6.85	0.250	0.270	
С	7.50	7.74	0.295	0.305	
D	0.21	0.38	0.008	0.015	
E	0°	10°	0°	10°	
F	0.51	1.01	0.020	0.040	
G	3.69	4.44	0.145	0.175	
Н	2.80	3.30	0.110	0.130	
-	1.02	1.77	0.040	0.070	
J	0.76	1.52	0.030	0.060	
K	0.39	0.53	0.015	0.021	
L	2.54	2.54	0.100	0.100	



- ${\bf 1.} \ \ {\bf Dimensions} \ {\bf are} \ {\bf exclusive} \ {\bf of} \ {\bf mold} \ {\bf flash} \ {\bf and} \ {\bf metal} \ {\bf burrs}.$
- 2. Dimension "L" is between centers.







ORDERING INFORMATION					
BASE PART NUMBER	LEADFREE SUFFIX	TAPE SUFFIX	QTY/REEL	REEL SIZE	TUBE QTY
PMAD1108	-LF	n/a	n/a	n/a	25

NOTES

- 1. Marking on Part logo, part number, date code and pin one defined by dot on top of package.
- 2. This device is only available in a lead-free configuration.



COMPANY INFORMATION

COMPANY PROFILE

In business more than 25 years, ProTek Devices™ is a privately held semiconductor company. The company offers a product line of overvoltage protection and overcurrent protection components. These include transient voltage suppressor array (TVS arrays) avalanche breakdown diode, steering diode TVS array and electronics SMD chip fuses. These components deliver circuit protection in electronic systems from numerous overvoltage and overcurrent events. They include lightning; electrostatic discharge (ESD); nuclear electromagnetic pulses (NEMP); inductive switching; and electromagnetic interference (EMI) / radio frequency interference (RFI). ProTek Devices also offers LED wafer die for ESD protection and related high frequency products. ProTek Devices is ISO 9001:2015 certified.

CONTACT US

Corporate Headquarters

2929 South Fair Lane Tempe, Arizona 85282 USA

By Telephone

General: 602-431-8101

Sales: & Marketing: 602-414-5109 Customer Service: 602-414-5114 Product Technical Support: 602-414-5107

_ _

General: 602-431-2288

By E-mail:

Asia Sales: asiasales@protekdevices.com
Europe Sales: europesales@protekdevices.com
U.S. Sales: ussales@protekdevices.com

Distributor Sales: distysales@protekdevices.com Customer Service: service@protekdevices.com Technical Support: support@protekdevices.com

ProTek Devices (Asia Pacific) Pte. Ltd.

8 Ubi Road 2, #06-19

Zervex

Singapore - 408538 Tel: +65-67488312 Fax: +65-67488313

Web

www.protekdevices.com

COPYRIGHT © ProTek Devices 2000 - This literature is subject to all applicable copyright laws and is not for resale in any manner.

SPECIFICATIONS: ProTek reserves the right to change the electrical and or mechanical characteristics described herein without notice

DESIGN CHANGES: ProTek reserves the right to discontinue product lines without notice and that the final judgement concerning selection and specifications is the buyer's and that in furnishing engineering and technical assistance. ProTek assumes no responsibility with respect to the selection or specifications of such products. ProTek makes no warranty, representation or guarantee regarding the suitability of its products for any particular purpose, nor does ProTek assume any liability arising out of the application or use of any product or circuit and specifically disclaims any and all liability without limitation special, consequential or incidental damages.

LIFE SUPPORT POLICY: ProTek Devices products are not authorized for use in life support systems without written consent from the factory.