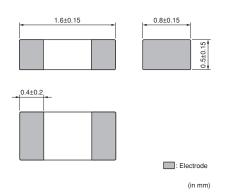
Data Sheet

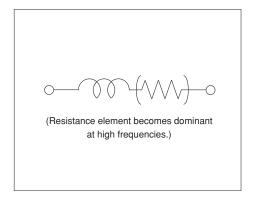
EMIFIL® (Inductor type) Chip Ferrite Bead

BLM18S Series (0603 Size)

Dimensions



■ Equivalent Circuit



Packaging

Code	Packaging	Minimum Quantity	
D	180mm Paper Tape	10000	
J	330mm Paper Tape	30000	
В	Bulk(Bag)	1000	

■ Rated Value (□: packaging code)

Part Number	Impedance (at 100MHz/20°C)	Impedance (at 1GHz/20°C)	Rated Current	DC Resistance	Operating Temperature Range
BLM18SG260TN1□	26ohm ±25%	-	6000mA	0.007ohm max.	-55 to +125°C
BLM18SG700TN1□	70ohm ±25%	-	4000mA	0.020ohm max.	-55 to +125°C
BLM18SG121TN1□	120ohm ±25%	-	3000mA	0.025ohm max.	-55 to +125°C
BLM18SG221TN1□	220ohm ±25%	-	2500mA	0.040ohm max.	-55 to +125°C
BLM18SG331TN1□	330ohm ±25%	-	1500mA	0.070ohm max.	-55 to +125°C

Number of Circuits: 1

Continued on the following page.

●This data sheet is applied for CHIP FERRITE BEAD used for General Electronics equipment for your design.

- 1. This datasheet is downloaded from the website of Murata Manufacturing co., ltd. Therefore, it's specifications are subject to change or our products in it may be discontinued without advance notice. Please check with our sales representatives or product engineers before ordering.
- 2. This datasheet has only typical specifications because there is no space for detailed specifications. Therefore, please approve our product specifications or transact the approval sheet for product specifications before ordering.



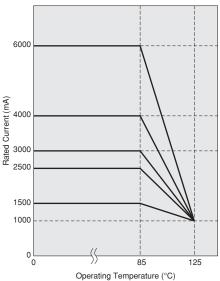
Continued from the preceding page.

■ Derating of Rated Current

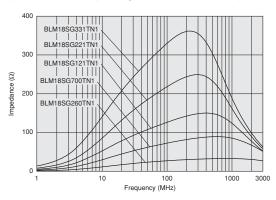
In operating temperature exceeding +85°C, derating of current is necessary for BLM18SG series.

Please apply the derating curve shown in chart according to the operating temperature.

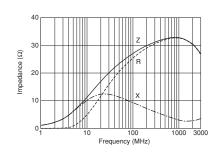
Derating of Rated Current



■ Impedance-Frequency Characteristics (Main Items)



■ Impedance-Frequency Characteristics BLM18SG260TN1



Continued on the following page.



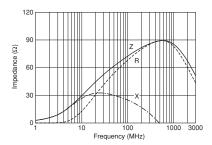
●This data sheet is applied for CHIP FERRITE BEAD used for General Electronics equipment for your design.

- 1. This datasheet is downloaded from the website of Murata Manufacturing co., ltd. Therefore, it's specifications are subject to change or our products in it may be discontinued without advance notice. Please check with our sales representatives or product engineers before ordering.
- 2. This datasheet has only typical specifications because there is no space for detailed specifications. Therefore, please approve our product specifications or transact the approval sheet for product specifications before ordering.

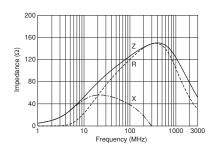
Data Sheet

Continued from the preceding page.

■ Impedance-Frequency Characteristics BLM18SG700TN1

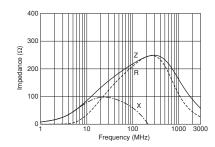


■ Impedance-Frequency Characteristics BLM18SG121TN1

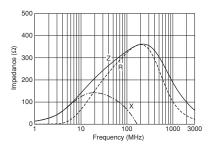


3

■ Impedance-Frequency Characteristics BLM18SG221TN1



■ Impedance-Frequency Characteristics BLM18SG331TN1



■ ⚠ Caution/Notice

Do not use products beyond the rated current as this may create excessive heat and deteriorate the insulation resistance.

Notice

Solderability of Tin plating termination chip might be deteriorated when low temperature soldering profile where peak solder temperature is below the Tin melting point is used. Please confirm the solderability of Tin plating termination chip before use.

●This data sheet is applied for CHIP FERRITE BEAD used for General Electronics equipment for your design.

- 1. This datasheet is downloaded from the website of Murata Manufacturing co., ltd. Therefore, it's specifications are subject to change or our products in it may be discontinued without advance notice. Please check with our sales representatives or product engineers before ordering.
- 2. This datasheet has only typical specifications because there is no space for detailed specifications. Therefore, please approve our product specifications or transact the approval sheet for product specifications before ordering.