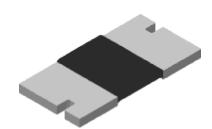
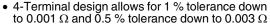
Vishay Dale



# Power Metal Strip® Resistors, Low Value (down to 0.001 $\Omega$ ), Surface Mount, 4-Terminal



#### **FEATURES**





· Ideal for all types of precision current sensing, voltage division and pulse applications including switching and linear power supplies, instruments, power amplifiers



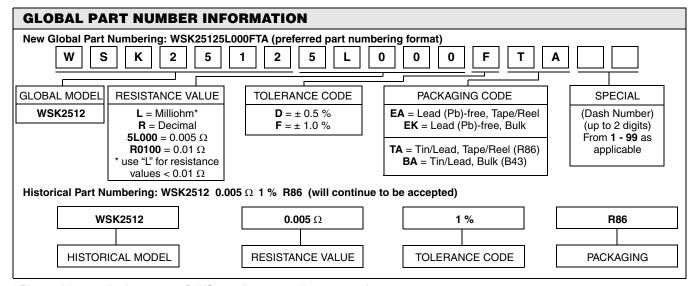
- Proprietary processing technique produces RoHS
- extremely low resistance values (down to 0.001  $\Omega$ ) COMPLIANT
- All welded construction
- Solid metal Nickel-Chrome or Manganese-Copper alloy resistive element with low TCR (< 20 ppm/°C)
- Solderable terminations
- Very low inductance 0.5 nH to 5 nH
- Excellent frequency response to 50 MHz
- Lead (Pb)-free version is RoHS compliant

STANDARD ELECTRICAL SPECIFICATIONS					
GLOBAL MODEL	POWER RATING	RESISTANCE RANGE $\Omega$			
MODEL	<i>P</i> <sub>70</sub> °c W	± 0.5 %	± 1.0 %		
WSK2512	1.0	0.003 - 0.025	0.001 - 0.025		

#### Note

· Part Marking: DALE, Value, Tolerance; due to resistor size limitations some resistance values will be marked with only the resistance value

TECHNICAL SPECIFICATIONS					
PARAMETER	UNIT	WSK2512			
Temperature Coefficient	ppm/°C	$0.001 \ \Omega$ - $0.0029 \ \Omega$ = ± 250 $0.003 \ \Omega$ - $0.0049 \ \Omega$ = ± 75 $0.005 \ \Omega$ - $0.025 \ \Omega$ = ± 35			
Operating temperature range	°C	- 65/+ 170			
Maximum Working Voltage	V	$(P \times R)^{1/2}$			
Weight/1000 pieces	g	63.6			



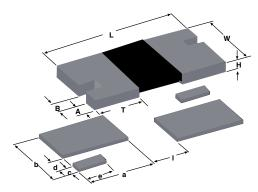
<sup>\*</sup> Pb containing terminations are not RoHS compliant, exemptions may apply



# Power Metal Strip® Resistors, Low Value (down to 0.001 $\Omega$ ), Surface Mount, 4-Terminal

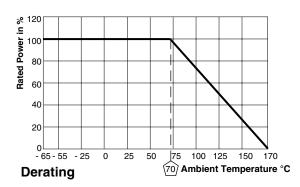
Vishay Dale

#### **DIMENSIONS**



	DIMENSIONS in inches [millimeters]						
MODEL	$\begin{array}{c} \textbf{RESISTANCE} \\ \textbf{RANGE} \ \Omega \end{array}$	L	w	Н	Т	Α	В
WSK2512	0.001 - 0.0049	$0.250 \pm 0.010$ [6.35 ± 0.254]	0.125 ± 0.010 [3.18 ± 0.254]	$0.025 \pm 0.010$ [0.635 ± 0.254]	0.087 ± 0.010 [2.21 ± 0.254]	$0.030 \pm 0.010$ [0.762 ± 0.254]	$0.020 \pm 0.010$ [0.508 $\pm$ 0.254]
	0.005 - 0.025	$0.250 \pm 0.010$ [6.35 ± 0.254]	$0.125 \pm 0.010$ [3.18 $\pm$ 0.254]	$0.025 \pm 0.010$ [0.635 ± 0.254]	0.047 ± 0.010 [1.19 ± 0.254]	$0.030 \pm 0.010$ [0.762 ± 0.254]	$0.020 \pm 0.010$ [0.508 ± 0.254]

MODEL	SOLDER PAD DIMENSIONS in inches [millimeters]					
MODEL	а	b	С	d	е	I
WSK2512	0.125 [3.18]	0.130 [3.30]	0.030 [0.76]	0.020 [0.51]	0.055 [1.40]	0.065 [1.65]



PERFORMANCE					
TEST	CONDITIONS OF TEST	TEST LIMITS			
Thermal Shock	- 55 °C to + 150 °C, 1000 cycles, 15 minutes at each extreme	$\pm (0.5 \% + 0.0005 \Omega) \Delta R$			
Short Time Overload	5 x power for 5 seconds	$\pm (0.5 \% + 0.0005 \Omega) \Delta R$			
Low Temperature Storage	- 65 °C for 24 hours	$\pm (0.5 \% + 0.0005 \Omega) \Delta R$			
High Temperature Exposure	1000 hours at + 170 °C	$\pm (1.0 \% + 0.0005 \Omega) \Delta R$			
Bias Humidity	+ 85 °C, 85 % RH, 10 % Bias, 1000 hours	$\pm (0.5 \% + 0.0005 \Omega) \Delta R$			
Mechanical Shock	100 g's for 6 milliseconds, 5 pulses	$\pm (0.5 \% + 0.0005 \Omega) \Delta R$			
Vibration	Frequency varied 10 to 2000 Hz in one minute, 3 directions, 12 hours	$\pm (0.5 \% + 0.0005 \Omega) \Delta R$			
Load Life	1000 hours at rated power, + 70 °C, 1.5 hours "ON", 0.5 hours "OFF"	$\pm (1.0 \% + 0.0005 \Omega) \Delta R$			
Resistance to Solder Heat	+ 260 °C Solder, 10 - 12 second dwell, 25 mm/second emergence	$\pm (0.5 \% + 0.0005 \Omega) \Delta R$			
Moisture Resistance	MIL-STD-202 Method 106, 0 % power, 7a and 7b not required	$\pm (0.5 \% + 0.0005 \Omega) \Delta R$			

PACKAGING					
MODEL	REEL				
	TAPE WIDTH	DIAMETER	RIECES/REEL	CODE	
WSK2512	12 mm/Embossed Plastic	178 mm/7"	2000	R86	

#### Note

• Embossed carrier tape per EIA-481-1A

## **Legal Disclaimer Notice**



Vishay

### **Notice**

Specifications of the products displayed herein are subject to change without notice. Vishay Intertechnology, Inc., or anyone on its behalf, assumes no responsibility or liability for any errors or inaccuracies.

Information contained herein is intended to provide a product description only. No license, express or implied, by estoppel or otherwise, to any intellectual property rights is granted by this document. Except as provided in Vishay's terms and conditions of sale for such products, Vishay assumes no liability whatsoever, and disclaims any express or implied warranty, relating to sale and/or use of Vishay products including liability or warranties relating to fitness for a particular purpose, merchantability, or infringement of any patent, copyright, or other intellectual property right.

The products shown herein are not designed for use in medical, life-saving, or life-sustaining applications. Customers using or selling these products for use in such applications do so at their own risk and agree to fully indemnify Vishay for any damages resulting from such improper use or sale.

www.vishay.com Revision: 08-Apr-05