Low Power DC/DC Converters Designed to Provide Power for **Ethernet Applications**

Key Features

- All Fil-Mag[®] components are manufactured in ISO 9001 certified facilities to meet the highest international standards
- High MTBF due to low parts count
- 100% burn-in at 70°C
- 100% tested on ATE
- Low ripple and noise
- Regulated and unregulated available
- High efficiency ratings
- Operating temperature is 0° to 70°C
- Fil-Mag DC/DC converters are designed to work with Ethernet tranceiver chips

Through-Hole

- 24-pin compatible DIP and DIL packages
- All internal components are completely pretested
- Auto insertable



DC/DC Converters for Ethernet

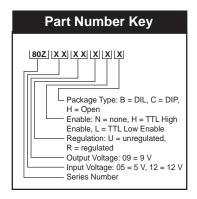


Electrical Specifications at 25°C											
Part No	Pkg Typ	Input VDC	Input Voltage Tolerance	Enable* Func- tion	Iso- lation Vrms	Output VDC	Regu- lated Output	Output Current mA max	Ripp @ 20 Mi mVpp max		Output Short Circuit Protection
80Z1209 RNB	DIL	12	±5%	No	2000	-9	Yes	200	100	50	continuous
80Z1209 RNH	DIP Open	12	±5%	No	2000	-9	Yes	250	100	50	continuous
80Z0509 UNH	DIP Open	5	±5%	No	2000	-9	No	200	50	15	continuous
80Z0509 UNC	DIP	5	±5%	No	2000	-9	No	200	50	15	continuous
80Z0509 RNH	DIP Open	5	±5%	No	2000	-9	Yes	250	100	50	continuous
80Z0509 RNC	DIP	5	±5%	No	2000	-9	Yes	250	100	50	continuous
80Z0509 RHH	DIL Open	5	±10%	High	2000	-9	Yes	250	100	50	continuous
80Z0509 RLH	DIL Open	5	±5%	Low	2000	-9	Yes	250	100	50	continuous

*Enable: High indicates -9 V present with TTL Logic High; low indicates -9 V present with TTL Logic Low

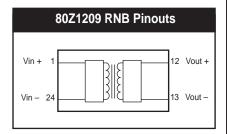
General Specifications

Power Ratings: Up to 2.25 Watts
Switching Frequency: 25 kHz min (60 kHz typ)
Output Voltage Accuracy: ±5%, unregulated units are tested with nominal line at full load Efficiency: Regulated 70% typical, unregulated 77% typical
MTBF: regulated–1,300 khr typical at 40°C, unregulated–1,500 khr typical at 40°C



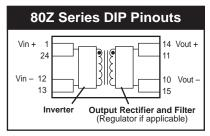


Low Power DC/DC **Converters Designed** to Provide Power for **Ethernet Applications**



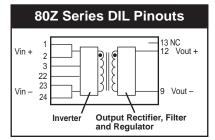
Notes:

· Special 4 pin terminal devices



Note for DIP package:

- Pinouts are applied to both regulated or
- unregulated output No enable function



Note for DIL package:

- Pin 22 is High Enable
- Pin 3 is Low Enable Pin 13 is No Connect
- Enable pin is installed as part of the option
- Does not offer unregulated output

Copyright ©1997, Pulse Engineering, Inc., San Diego, CA

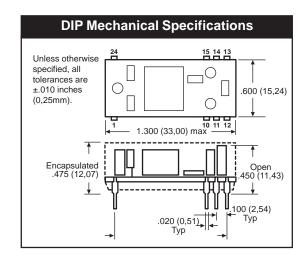
The components on this data sheet are Fil-Mag Legacy Parts.

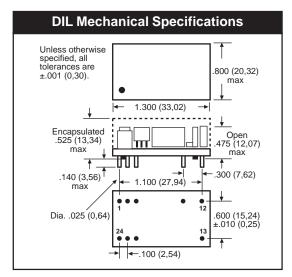
In the construction of the components described, the full intent of the specification will be met. Pulse, however, reserves the right to make, from time to time, such departures from the detail specifications as may be required to permit improvements in the design of its products.

The information included herein is believed to be accurate and reliable However, Pulse assumes no responsibility for its use; nor for any infringements of patents or other rights of third parties which may result from its use.









Note: 80Z1209 RNB has only four pins (1, 12, 13, and 24)

Corporate

12220 World Trade Drive San Diego, CA 92128 Tel: 619 674 8100 FAX: 619 674 8262 http://www.pulseeng.com Quick-Facts 619 674 9672

Europe

Millpool House Mill Lane, Godalming Surrey GU7 1EYU

Tel: 441 483 428 8777 FAX: 441 483 416 011

Asia

P.O. Box 26-11 KEPZ 6 Central Sixth Road KEPZ, Kaohsiung Taiwan, R.O.C. Tel: 886 821 3141 FAX: 886 7 841 9707

Distributor