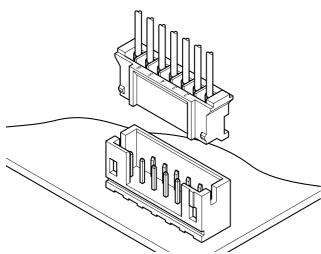


# PH CONNECTOR



# 2.0mm pitch/Disconnectable Crimp style connectors



This is a thin, low-profile 2.0mm pitch connector 8.0mm in height after mounting and 4.5mm in width. It is designed to meet the demand for high-density connection of internal wires to printed circuit boards. It is compact, highly reliable and low in cost.

- Reliable contact
- Fully shrouded header
- · Printed circuit board retention mechanism
- Surface mount model (SMT)

# Specifications —

• Current rating: 2A AC, DC (AWG #24)

• Voltage rating: 100V AC, DC

• Temperature range: -25°C to +85°C

(including temperature rise in applying

electrical current)

• Contact resistance: Initial value/ 10m  $\Omega$  max.

After environmental testing/ 20m  $\Omega$  max.

• Insulation resistance: 1,000M  $\Omega$  min. • Withstanding voltage: 800V AC/ minute • Applicable wire: AWG #32 to #24

• Applicable PC board thickness: 0.8 to 1.6mm

- \* Compliant with RoHS.
- \* Refer to "General Instruction and Notice when using Terminals and Connectors" at the end of this catalog.
- \* Contact JST for details.

# Standards -

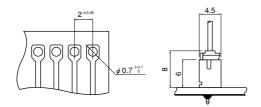
Recognized E60389

Certified LR20812

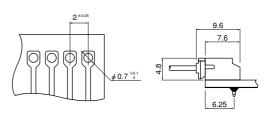
△ R75087

#### ⟨Through-hole type (viewed from soldering side) ⟩

#### Top entry type



#### Side entry type

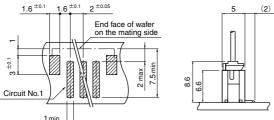


Note: 1. Tolerances are non-cumulative: ±0.05mm for all centers.

2. Hole dimensions differ according to the kind of PC board and piercing method. If PC boards made of hard material are used, the hole dimensions should be larger. The dimensions above should serve as a guideline. Contact JST for details.

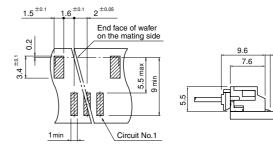
# ⟨SMT type (viewed from component side) ⟩

## SM4 type Top entry type



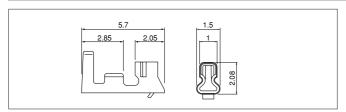
Note: 1. Tolerances are non-cumulative: ±0.05mm for all centers. 2. The dimensions above should serve as a guideline. Contact JST for details.

## SM4 type Side entry type



# PH CONNECTOR

## Contact



Contact	Crimping	Applicator				
Contact	machine	Crimp applicator	Dies	Crimp applicator with dies		
SPH-002T-P0.5S	AP-K2N	MKS-L	MK/SPH-002-05S	APLMK SPH002-05S		
		*MKS-SC	SC/SPH-002-05S	APLSC SPH002-05S		
SPH-002T-P0.5L		MKS-L	MK/SPH-002-05L	APLMK SPH002-05L		
		*MKS-SC	SC/SPH-002-05L	APLSC SPH002-05L		
SPH-004T-P0.5S		MKS-L-10	MK/SPH-004-05S	APLMK SPH004-05S		
		*MKS-SC-10	SC/SPH-004-05S	APLSC SPH004-05S		

Note: \*Strip-crimp applicator

Model No.		Q'ty /			
woder No.	mm <sup>2</sup>	AWG #	Insulation O.D. (mm)	reel	
SPH-002T-P0.5S	0.05 ~ 0.22	30~24	0.9~1.5	0.000	
SPH-002T-P0.5L	0.08 ~ 0.22	28~24	0.8~1.5	8,000	
SPH-004T-P0.5S	0.032~0.08	32~28	0.5~0.9	10,000	

#### Material and Finish

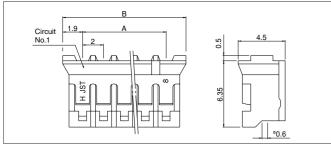
Phosphor bronze, tin-plated (reflow treatment)

#### RoHS compliance

Note:

- 1. Contact JST for gold-plated products.
- SPH-002T-P0.5L is low-insertion force type contact, for easier insertion/ withdrawal, which would be less resistant to the vibration. The crimp height is different from the standard.
- 3. Contact JST for details.

# Housing



<For reference> As the color identification, the following alphabet shall be put in the underlined part. For availability, delivery and minimum order quantity, contact JST.

#### ex. PHR-2-oo

(blank)...natural (white)

BK...black R...red TR...tomato red BL...blue Y...yellow

L...lemon yellow M...green D...orange N...brown

P...purple PK...pink H...gray LE...light blue

FY...vivid yellow DPK...dark pink

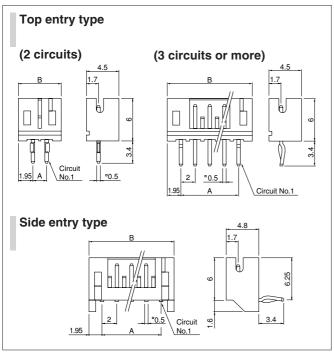
Circuits	Model No.	Dimensi	Q'ty /	
	wodel No.	Α	В	box
2	PHR-2	2.0	5.8	1,000
3	PHR-3	4.0	7.8	1,000
4	PHR-4	6.0	9.8	1,000
5	PHR-5	8.0	11.8	1,000
6	PHR-6	10.0	13.8	1,000
7	PHR-7	12.0	15.8	1,000
8	PHR-8	14.0	17.8	1,000
9	PHR-9	16.0	19.8	1,000
10	PHR-10	18.0	21.8	1,000
11	PHR-11	20.0	23.8	1,000
12	PHR-12	22.0	25.8	1,000
13	PHR-13	24.0	27.8	1,000
14	PHR-14	26.0	29.8	1,000
15	PHR-15	28.0	31.8	1,000
16	PHR-16	30.0	33.8	1,000

PA 66, UL94V-0, natural (white)

Material

RoHS compliance

# Through-hole type shrouded header



Circuits	Model No.		Dimensions (mm)		Q'ty / box	
	Top entry type	Side entry type	Α	В	Top entry type	Side entry type
2	B2B-PH-K-S	S2B-PH-K-S	2.0	5.9	1,000	1,000
3	B3B-PH-K-S	S3B-PH-K-S	4.0	7.9	1,000	1,000
4	B4B-PH-K-S	S4B-PH-K-S	6.0	9.9	1,000	500
5	B5B-PH-K-S	S5B-PH-K-S	8.0	11.9	1,000	500
6	B6B-PH-K-S	S6B-PH-K-S	10.0	13.9	1,000	500
7	B7B-PH-K-S	S7B-PH-K-S	12.0	15.9	500	500
8	B8B-PH-K-S	S8B-PH-K-S	14.0	17.9	500	250
9	B9B-PH-K-S	S9B-PH-K-S	16.0	19.9	500	250
10	B10B-PH-K-S	S10B-PH-K-S	18.0	21.9	500	250
11	B11B-PH-K-S	S11B-PH-K-S	20.0	23.9	500	250
12	B12B-PH-K-S	S12B-PH-K-S	22.0	25.9	400	250
13	B13B-PH-K-S	S13B-PH-K-S	24.0	27.9	250	250
14	B14B-PH-K-S	S14B-PH-K-S	26.0	29.9	250	250
15	B15B-PH-K-S	S15B-PH-K-S	28.0	31.9	250	200
16	B16B-PH-K-S	S16B-PH-K-S	30.0	33.9	250	200

Material and Finish

Post: Brass, copper-undercoated, tin-plated (reflow treatment)
Wafer: PA 66, UL94V-0, natural (white)

RoHS compliance This product displays (LF)(SN) on a label.

<For reference> As the color identification,

the following alphabet shall be put in the underlined part. For availability, delivery and minimum order quantity, contact JST.

## ex. **B2B-PH-K-**<u>oo</u>

S...natural (white)

K...black R...red TR...tomato red

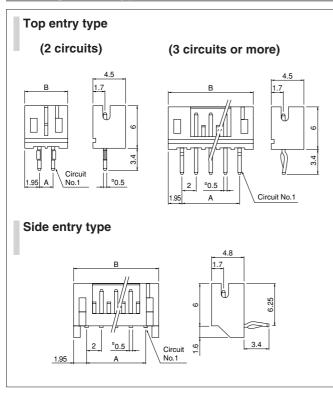
E...blue Y...yellow L...lemon yellow M...green

O...orange N...brown P...purple PK...pink H...gray

LE...light blue FY...vivid yellow (blank)...ivory

# **PH CONNECTOR**

# Through-hole type shrouded header \Low insertion force type>



Circuits	Model No.		Dimensions (mm)		Q'ty / box		
	Top entry type	Side entry type	Α	В	Top entry type	Side entry type	
2	B2B-PH-KL	S2B-PH-KL	2.0	5.9	1,000	1,000	
3	B3B-PH-KL	S3B-PH-KL	4.0	7.9	1,000	1,000	
4	B4B-PH-KL	S4B-PH-KL	6.0	9.9	1,000	500	
5	B5B-PH-KL	S5B-PH-KL	8.0	11.9	1,000	500	
6	B6B-PH-KL	S6B-PH-KL	10.0	13.9	1,000	500	
7	B7B-PH-KL	S7B-PH-KL	12.0	15.9	500	500	
8	B8B-PH-KL	S8B-PH-KL	14.0	17.9	500	250	
9	B9B-PH-KL	S9B-PH-KL	16.0	19.9	500	250	
10	B10B-PH-KL	S10B-PH-KL	18.0	21.9	500	250	
11	B11B-PH-KL	S11B-PH-KL	20.0	23.9	500	250	
12	B12B-PH-KL	S12B-PH-KL	22.0	25.9	400	250	
13	B13B-PH-KL	S13B-PH-KL	24.0	27.9	250	250	
14	B14B-PH-KL	S14B-PH-KL	26.0	29.9	250	200	
15	B15B-PH-KL	S15B-PH-KL	28.0	31.9	250	200	
16	B16B-PH-KL	S16B-PH-KL	30.0	33.9	250	200	

#### Material and Finish

Post: Copper alloy, copper-undercoated, tin-plated (reflow treatment) Wafer: PA 66, UL94V-0, gray

RoHS compliance This product displays (LF)(SN) on a label.

<For reference> As the color identification,

the following alphabet shall be put in the underlined part.

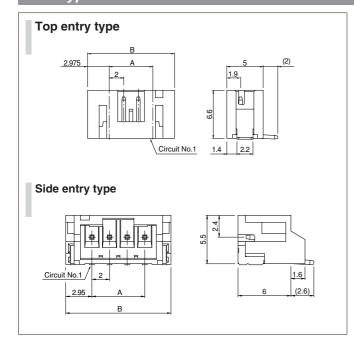
For availability, delivery and minimum order quantity, contact JST.

#### B2B-PH-KL-oo

(blank)...gray

R...red E...blue S...natural (white)

# SMT type shrouded header



	Mode	Dimensions (mm)			O., /	
Circuits	Top entry type	Side entry type	А	В		Q'ty / reel
				Top entry type	Side entry type	1001
2	B2B-PH-SM4-TB	S2B-PH-SM4-TB	2.0	7.95	7.9	1,000
3	B3B-PH-SM4-TB	S3B-PH-SM4-TB	4.0	9.95	9.9	1,000
4	B4B-PH-SM4-TB	S4B-PH-SM4-TB	6.0	11.95	11.9	1,000
5	B5B-PH-SM4-TB	S5B-PH-SM4-TB	8.0	13.95	13.9	1,000
6	B6B-PH-SM4-TB	S6B-PH-SM4-TB	10.0	15.95	15.9	1,000
7	B7B-PH-SM4-TB	S7B-PH-SM4-TB	12.0	17.95	17.9	1,000
8	B8B-PH-SM4-TB	S8B-PH-SM4-TB	14.0	19.95	19.9	1,000
9	B9B-PH-SM4-TB	S9B-PH-SM4-TB	16.0	21.95	21.9	1,000
10	B10B-PH-SM4-TB	S10B-PH-SM4-TB	18.0	23.95	23.9	1,000
11	B11B-PH-SM4-TB	S11B-PH-SM4-TB	20.0	25.95	25.9	1,000
12	B12B-PH-SM4-TB	S12B-PH-SM4-TB	22.0	27.95	27.9	1,000
13	B13B-PH-SM4-TB	S13B-PH-SM4-TB	24.0	29.95	29.9	1,000
14	B14B-PH-SM4-TB	S14B-PH-SM4-TB	26.0	31.95	31.9	1,000
15	B15B-PH-SM4-TB	S15B-PH-SM4-TB	28.0	33.95	33.9	1,000
16	B16B-PH-SM4-TB	_	30.0	35.95	-	1,000

#### Material and Finish

Post: Copper alloy, copper-undercoated, tin-plated (reflow treatment) Wafer: PA, UL94V-0, natural (ivory) Solder tab: Brass, copper-undercoated, tin-plated (reflow treatment)

**RoHS compliance** This product displays (LF)(SN) on a label. Note: Contact JST for the top entry type headers with suction cap.

As the color identification, <For reference>

the following alphabet shall be put in the underlined part. For availability, delivery and minimum order quantity, contact JST.

### ex. B2B-PH-SM4-oo-TB

(blank)...natural (ivory)

R...red E...blue M...green L...lemon yellow K...black DPK...dark pink